







# maxi orange

#### **CONDENSATE REMOVAL PUMP**

Need more performance? Designed for larger units, the Maxi Orange pump gives you the extra power when you need it.





35L/h max. flow



15m max. rec. head (flow rate 10L/h)



35dB(A)

### **KEY FEATURES**

- High power motor
- Superior performance
- Submersible secondary reservoir included

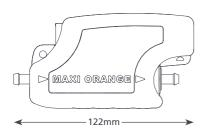
## **SUITABILITY**

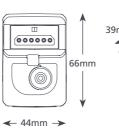


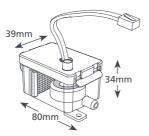
- Up to 46kW / 157,000Btu/h
- High wall split systems; Ducted units; Floor standing & Chassis units

✓ Perfect for... Large commercial units









18		٠.,					
16			1	5m max	. recom	mende	d head
△ 14							
∯ 12				٠.			
S 10							
METRES HEAD 8 0				··.	٠.		
≥ 6							
4					٠.	٠	
2	230V						٠
0	5	10	15 LITRE	20 S PER H		30	35

Max. flow	35L/h @ 0 head
Max. rec. head	15m
Max. suction lift	2m
Sound level@1m	35dB(A)
Power supply	230V AC 50-60Hz 0.1A*
Rated	Non continuous
Class	II appliance 🔲
Max. unit output	46kW / 157,000Btu/h
May water temp	40°C / 104°E

**MAXI ORANGE SPECIFICATIONS** 

40°C / 104°F Max. water temp Discharge tube 6mm ID IP Protection IPX1 Safety switch 3.0A Normally closed Thermal protection

#### **MAXI ORANGE OPTIONS**

Maxi Orange

FP2210

\* Other voltages available

† Pump only

SUGGESTED XTRA ACCES	CORIEC

SUGGESTED XTRA ACCESSORIES							
Description		Part No.					
1 Amp Fuse		FP2620					
Tube To Soil Stack Adaptor	-	FP2038					
Vinyl Tube Braided 1/4" (6mm)		AX5100					

Inline Filter 16mm

For more installation accessories take a look at our Aspen Xtra range

## IN THE BOX

Maxi Orange pump • 1.5m Plug & play power cable • Reservoir • Reservoir lid with 1.5m sensor cable • Submersible reservoir • Anti siphon device • Float & filter • 1.5m Suction tube 6mm ID • 220mm Orange inlet hose 14mm ID • 150mm Vinyl breather tube 6mm ID • Drain connector kit • Fixing kit • Install manual

Download manual at aspenpumps.com

View install video at aspenpumps.com



TEL: 0212 251 42 22 www.gizteknik.com.tr



Fully potted

Self priming





