Instruction EV220B 15-50 Normally Closed/ Normally open (NC/NO)

 Types

 Type EV220B 15, 20, 25, 32, 40, 50 B Normally Closed (NC)

 Type EV220B 15, 20, 25, 32, 40, 50 B Normally Open(NO)

 Type EV220B 15, 20, 25, 32, 40, 50 BD Normally Closed (NC)

Type EV220B 15, 20, 25, 32, 40, 50 SS Normally Closed (NC)

NC

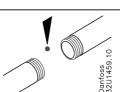
antes.

NO

Media temperature

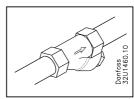
Gasket materials	Media	Temperature
EPDM	Water / Steam	$-30^{\circ}C \rightarrow 120^{\circ}C$
NBR	Oil, water and air	$-10^{\circ}C \rightarrow 90^{\circ}C$
FKM	Oil / inert gas incl air	$0^{\circ}C \rightarrow 100^{\circ}C$

Mounting the valve



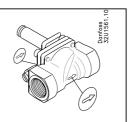
1.Clean the pipe system before mounting the valve

<u>Danfvisi</u>



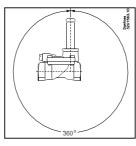
valve if there are impurities in media

2.Mount filter in front of the

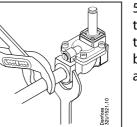


3. The arrow cast on the body and cover must point in the direction of the flow

4.Mount the valve as shown in the pictures. The valve can be mounted with a angle of 360° from upright position.





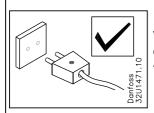


5.Use counterforce when tightening up pipe connections, i.e. use a spanner on both the valve body as well as on the pipe connector.

To be continued on page 2

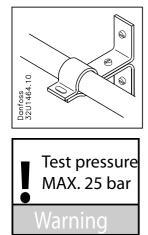
032R9346

Coil replacement



1.Before removing the coil, voltage must be disconnected, otherwise the coil will burn out

2.Use a screwdriver to lever the coil from the armature.



6.The pipes on both sides of the valve must be securely fastened.

7.Test the system.

Mounting the coil

Note 1. Warning

Never switch on power to the coil when the coil is dismounted from the valve. Otherwise the coil may be damaged and there is risk of injuries and burns.

Dentes Burisdero
Dentes

Safe working pressure

EV220B 15 and 20 (NC/NO) EV220B 25, 32, 40 and 50 (NC/NO)

2.Mount the label on the coil and put the armature tube label over the tube.

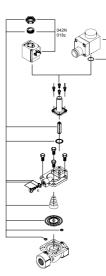
3.Mount the O-ring.

4.Mount the coil on the valve. The coil must CLICK in order to be positioned correctly.

Pressure

16 bar

Spare parts kit Normally Closed valves (NC)



Armature, O-rings, spring, diaphragm

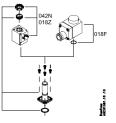
Brass versions		
ValveType	Seal material	Code no.
EV220B 15	EPDM FKM NBR	032U1071 032U1072 032U6013
EV220B 20	EPDM FKM NBR	032U1073 032U1074 032U6014
EV220B 25	EPDM FKM NBR	032U1075 032U1076 032U6015
EV220B 32	EPDM FKM NBR	032U1077 032U1078 032U6016
EV220B 40	EPDM FKM NBR	032U1079 032U1080 032U6017
EV220B 50	EPDM FKM NBR	032U1081 032U1082 032U6018

DZR brass and stain	ess steel versions	
ValveType	Seal material	Code no.
EV220B 15	EPDM FKM	032U6320 ¹⁾ 032U6326
EV220B 20	EPDM FKM	032U6321 ¹⁾ 032U6327
EV220B 25	EPDM FKM	032U6322 ¹⁾ 032U6328
EV220B 32	EPDM FKM	032U6323 ¹⁾ 032U6329
EV220B 40	EPDM FKM	032U6324 ¹⁾ 032U6330
EV220B 50	EPDM FKM	032U6325 ¹⁾ 032U6331

1)Approved by WRAS

Spare parts kit Normally open valves (NO)

· · · · · · · · · · · · · · · · · · ·			
Valve type	Seal material	Code no.	
EV220B 15 - 50	EPDM FKM NBR	032U0296 032U0295 032U0299	



Types